DYNAMIC WIDEBOARD MOBILE

SPECIFICATIONS



DESCRIPTION

The Dynamic Wideboard Mobile is displayed in the upper area of the website. It consists of two elements: the start element (image or animation) and the sticky element (image or animation). When scrolling down, the start element is pushed up by the sticky element, and it's sticky for 3 seconds. The two elements enable an optimal combination of image and animation on a mobile device.

POSITIONING AND BEHAVIOUR



SPECIFICATIONS FOR DATA DELIVERY

Start Element:

Component	File format	Info		Comment
ANIMATION	HTML5*	Mass Weight	320x160px* Max. 300 KB	
IMAGE	PNG, JPG, Photoshop, InDesign, Illustrator	Mass Weight	640x320px Max. 300 KB	

Sticky Element:

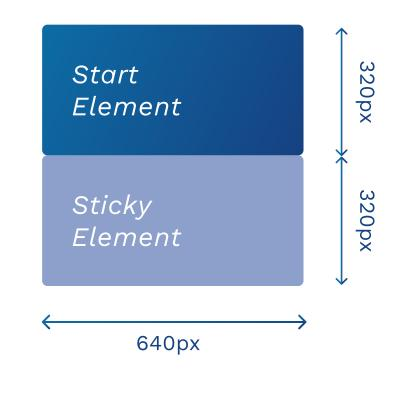
Component	File format	Info		Comment
ANIMATION	HTML5*	Mass Weight	320x160px* Max. 300 KB	The sticky element is sticky for 3 seconds, unless the user is
IMAGE	PNG, JPG, Photoshop, InDesign, Illustrator	Mass Weight	640x320px Max. 300 KB	interacting with the ad (mouse- over).

*When delivering finished HTML5 banners, please ensure that NO click tags are included. In the Google Web Designer, please set the AD Environment to Non-Google Ad. Otherwise, unnecessary libraries will be loaded that slow down the loading time.




Or contact us directly and we will help you create images and animations.

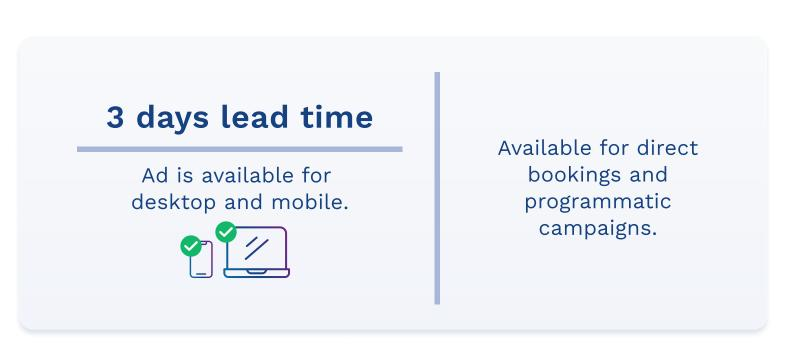
DIMENSIONS





.Psd Layout Template





Check specifications for the desktop version



CONTACTIf you have any questions, please do not hesitate to contact us by phone or e-mail.

For questions:

+41 44 585 16 00 admanagement@codevelop.io

Other Formats